

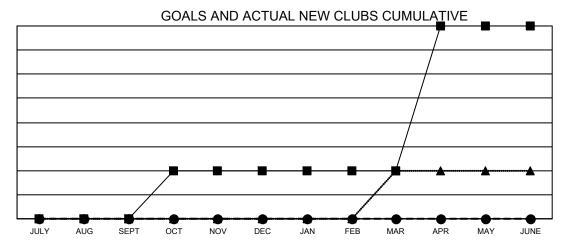
GAT MONTHLY MEMBERSHIP PROGRESS REPORT

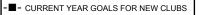
Multiple District 410

LOCATION: REP OF SOUTH AFRICA

Results as of: 10/31/2020

Clubs				Members				
	RESULTS FOR	R 2020-2021		RESULTS FOR 2020-2021				
QUARTER	NEW CLUB GOAL	NEW CLUBS	DROPPED CLUBS	QUARTER MEN	MBER GROWTH NET GOAL	MEMBER GROWTH ACTUAL	DROPPED MEMBERS ACTUAL (including transfers)	
JULY/AUG/SEPT	0	0	0	JULY/AUG/SEPT	34	56	65	
OCT/NOV/DEC	1	0	1	OCT/NOV/DEC	43	23	30	
JAN/FEB/MAR	0	0	0	JAN/FEB/MAR	31	0	0	
APR/MAY/JUNE	3	0	0	APR/MAY/JUNE	60	0	0	

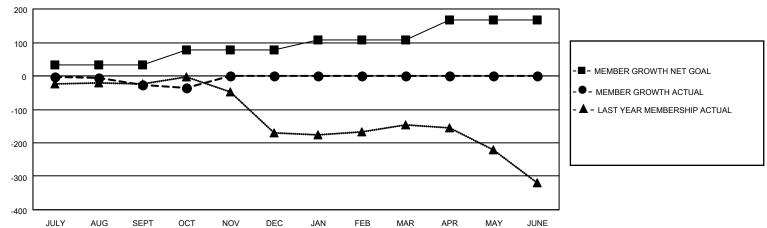




- CURRENT YEAR ACTUAL NEW CLUBS

▲ - LAST YEAR ACTUAL NEW CLUBS

GOALS AND ACTUAL MEMBERS CUMULATIVE



DROPPED CLUBS: 1		30 CLUBS OF 132 ADDED 1 OR MORE NEW MEMBERS	GENDER DISTRIBUTION MALE 1,183 (58.91%) FEMALE 825 (41.09%)		
DROPPED MEMBERS			FEWALE	023 (41.0970)	
DECEASED	11	CLICK HERE FOR CUMULATIVE	TOTAL FAMILY UNIT MEMBERS		545
CLUB CANCELLED 15		MEMBERSHIP DATA			000
OTHER	69		FAMILY MEMBERS PAYING HALF DUES		282
TOTAL	95		0000		